NOTES:

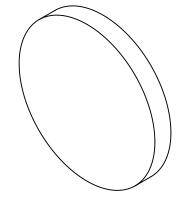
1. SUBSTRATE: GERMANIUM

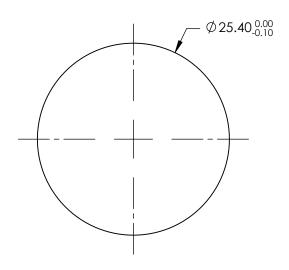
2. RoHS: COMPLIANT

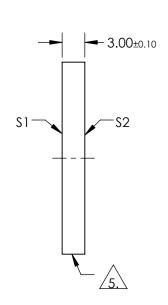
3. SURFACE S2 TO BE PARALLEL TO SURFACE \$1 TO WITHIN < 1 ARCMIN

 COATING (APPLY ACROSS COATING APERTURE) \$1& \$2: R(AVG) ≤3.0% FROM 8.0 - 12.0µm

5. FINE GRIND SURFACE







FOR INFORMATION ONLY: DO NOT MANUFACTURE PARTS TO THIS DRAWING

SPECIFICATIONS SUBJECT TO CHANGE WITHOUT NOTICE DIMENSIONS ARE FOR REFERENCE ONLY

	\$1	\$2			Edmund Option	C®
SHAPE	PLANO	PLANO				<i>,</i> 3
SURFACE QUALITY	60-40	60-40			WINDOW GERMANIUM 25.4 x 3.0mm 8-	1 2 um
SURFACE ACCURACY @ 10.6µm	λ/20	λ/20	THIRD ANGLE PROJECTION	TITLE	CTD	ιΖμιτι
CLEAR APERTURE	Ø22.89	Ø22.89			CID	CHEET
BEVEL	PROTECTIVE AS NEEDED	PROTECTIVE AS NEEDED	ALL DIMS IN mm	DWG NO	11871	SHEET 1 OF 1