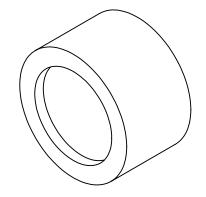
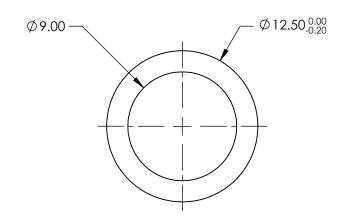
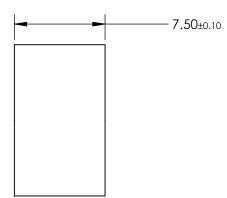

## FOR INFORMATION ONLY: DO NOT MANUFACTURE PARTS TO THIS DRAWING









**BANDPASS FILTER** 

|                            | VALUE                          |
|----------------------------|--------------------------------|
| OPTICAL DENSITY            | ≥3.0                           |
| CENTER WAVELENGTH (CWL)    | 620 ±2 nm                      |
| FULL WIDTH HALF MAX (FWHM) | 10 ±2 nm                       |
| MINIMUM TRANSMISSION       | ≥45 %                          |
| BLOCKING                   | 200 - 1200nm                   |
| SURFACE QUALITY            | 80-50                          |
| CONSTRUCTION               | MOUNTED IN BLACK ANODIZED RING |
| COATING TYPE               | TRADITIONAL COATED             |

SPECIFICATIONS SUBJECT TO CHANGE WITHOUT NOTICE DIMENSIONS ARE FOR REFERENCE ONLY

| <b>Edmund Optics</b> ® |
|------------------------|
|------------------------|

| THIRD ANGLE<br>PROJECTION |    | TITLE  | Ø12.5mm, 620nm x 10nm, MOUNTE<br>BANDPASS FILTER | :D              |
|---------------------------|----|--------|--|-----------------|
| ALL DIMS IN               | mm | DWG NO | 65650  | SHEET<br>1 OF 1 |