NOTES:

- SUBSTRATE
- 2. SURFACE S2 TO BE PARALLEL WITH SURFACE S1 TO WITHIN 5 arcsec
- 3. COATING (APPLY ACROSS COATING APERTURE)

ENVIRONMENTAL DURABILITY:

PHYSICAL DURABILITY:

PERFORMANCE SPECIFICATIONS:

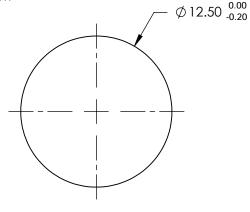
T(avg): >85% FROM 1035 - 1600nm FOR RANDOM POLARIZATION @ 45° AOI T(abs): >80% FROM 1035 - 1600nm FOR ALL POLARIZATIONS @ 45° AOI R(avg): >97% FROM 750 - 950nm FOR RANDOM POLARIZATION @ 45° AOI R(abs): >95% FROM 750 - 950nm FOR ALL POLARIZATIONS @ 45° AOI

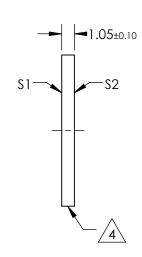
T(abs): = 50% 1000nm @ 45° AOI

\$1: HARD COATED \$2: SINGLE LAYER MgF2

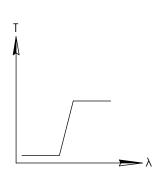
4. FINE GRIND SURFACE

- POWER, IRREGULARITY, AND SURFACE QUALITY SPECIFICATIONS APPLY ACROSS CLEAR APERTURE
- 6. TRANSMITTED WAVEFRONT DISTORTION RMS@ 632.8nm ≤ ¼ λ
- 7. ROHS COMPLIANT





PARTS TO THIS DRAWING



LONGPASS FILTER

	\$1	\$2		
SHAPE	PLANO	PLANO		
SURFACE QUALITY	60-40	60-40		
CLEAR APERTURE	Ø11.00	Ø11.00		
COATING APERTURE	Ø11.00	Ø11.00		
BEVEL	PROTECTIVE AS NEEDED	PROTECTIVE AS NEEDED		

SPECIFICATIONS SUBJECT TO CHANGE WITHOUT NOTICE DIMENSIONS ARE FOR REFERENCE ONLY



THIRD ANGLE _ PROJECTION	\$	TITLE	Ø12.5mm, 1000nm DICHROIC LONGPASS FILTER	
ALL DIMS IN	mm	DWG NO	87028	SHEET 1 OF 1