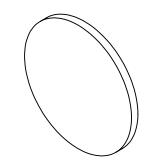
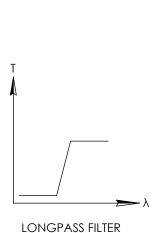
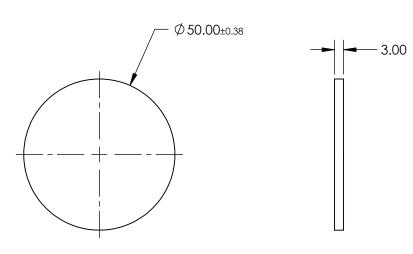
FOR INFORMATION ONLY: DO NOT MANUFACTURE PARTS TO THIS DRAWING







SPECIFICATIONS SUBJECT TO CHANGE WITHOUT NOTICE
DIMENSIONS ARE FOR REFERENCE ONLY

REV. A	VALUE	
SHAPE	PLANO	
SPECTRAL TRANSMITTANCE † (%)	92	
PASSBAND LIMIT 1 λ _{p1} (nm)	550	
CUT-OFF POSITION λ_{c} (nm)	475±6	
STOPBAND LIMIT λ_s (nm)	410	
WAVELENGTH	VIS]
BEVEL	PROTECTIVE AS NEEDED	

			Eamuna Option	S
THIRD ANGLE PROJECTION	ϕ	TITLE	Ø50mm, SCHOTT GG-475 LONGPASS F	FILTER
ALL DIMS IN	mm	DWG NO	66082	SHEET 1 OF 1