TECHSPEC® LARGE FORMAT TELECENTRIC LENS #62-902 • 111mm WD • 0.9X

Our TECHSPEC® Large Format Telecentric Lenses have been designed to maximize small pixels over a large format area scan sensor or line scan array. These highly telecentric lenses produce unparalleled levels of contrast, yielding maximum image quality with the highest degree of measurement accuracy. Designed with the lowest f/#'s in the industry, these lenses achieve the superior light collection required to solve many of today's applications. A locking iris prevents unintentional lens adjustments in high vibration environments.



Primary Magnification:	0.9X			
Working Distance ¹ :	111mm			
Depth of Field ² :	±0.65mm at f10 (20% @ 20 lp/mm)			
Length:	170.8mm			
Filter Thread:	M62 x 0.75			
Max. Sensor Format:	28.7mm			
Camera Mount:	F-mount			

Telecentricity:	<0.1°			
Distortion:	<0.1%			
Aperture (f/#):	f/6 - f/22, lockable			
Object Space NA:	0.045			
No. of Elements (Groups):	10 (7)			
AR Coating:	425-675nm BBAR			
Weight:	786g			

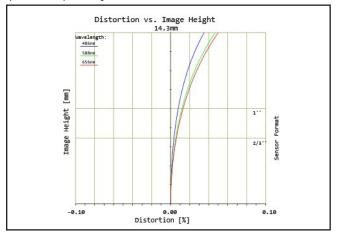
Sensor Size	1/2.5"	1/2"	1/1.8"	2/3"	Sony 2/3" *]"	1" Sq †	4/3"	28.7mm**
Field of View ³	6.3mm	7.1mm	8.0mm	9.8mm	9.4mm	14.2mm	12.5mm	20.1mm	31.9mm

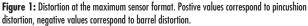
1. From front of housing 2. Image space MTF contrast 3. Horizontal FOV on standard 4:3 sensor format Specifications subject to change

*6:5 aspect ratio

† 1:1 aspect ratio

**Linear Array





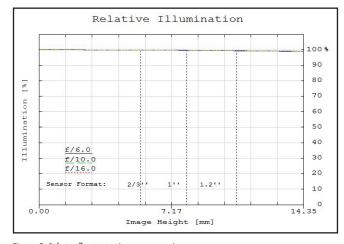


Figure 2: Relative illumination (center to corner)

In both plots, field points corresponding to the image circle of common sensor formats are included. Plots represent theoretical values from lens design software. Actual lens performance varies due to manufacturing tolerances.



TECHSPEC® LARGE FORMAT TELECENTRIC LENS #62-902 • 111mm WD • 0.9X

MTF & DOF: f/6.0 WD: 111mm

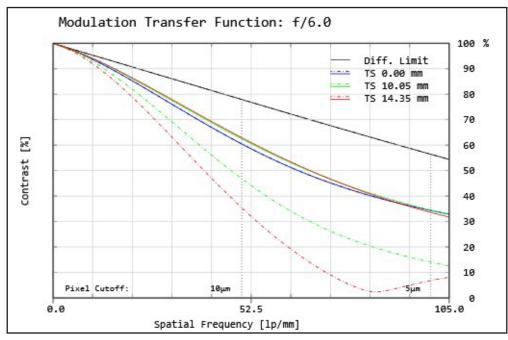


Figure 3: Image space polychromatic diffraction FFT Modulation Transfer Function (MTF) for $\lambda = 486$ nm to 656nm. Included are Tangential and Sagittal values for field points on center, at 70% of full field and at the maximum sensor format. Solid black line indicates diffraction limit determined by f/#-defined aperture. Frequencies corresponding to the Nyquist resolution limit of pixel sizes are indicated.

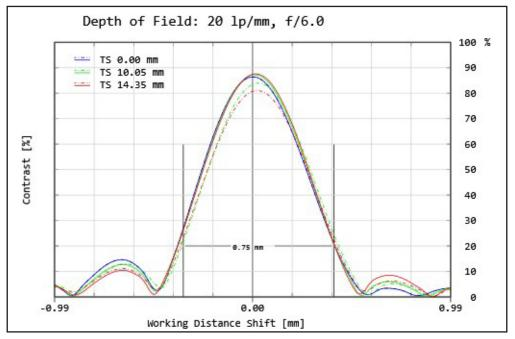


Figure 4: Polychromatic diffraction through-focus MTF at 20 linepairs/mm (image space). Contrast is plotted to two times the focus distance. Note object spatial frequency changes with working distance.

Plots represent theoretical values from lens design software. Actual lens performance varies due to manufacturing tolerances.



TECHSPEC® LARGE FORMAT TELECENTRIC LENS #62-902 • 111mm WD • 0.9X

MTF & DOF: f/10.0 WD: 111mm

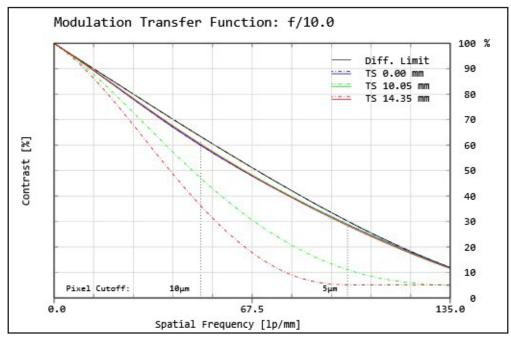


Figure 5: Image space polychromatic diffraction FFT Modulation Transfer Function (MTF) for $\lambda = 486$ nm to 656nm. Included are Tangential and Sagittal values for field points on center, at 70% of full field and at the maximum sensor format. Solid black line indicates diffraction limit determined by f/#-defined aperture. Frequencies corresponding to the Nyquist resolution limit of pixel sizes are indicated.

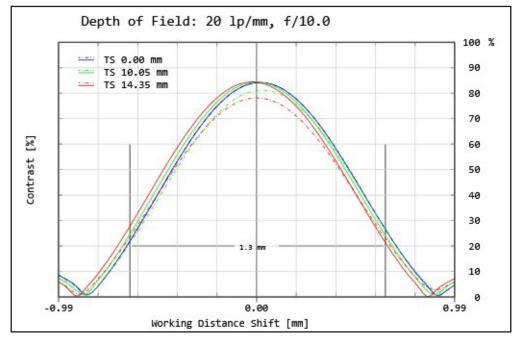


Figure 6: Polychromatic diffraction through-focus MTF at 20 linepairs/mm (image space). Contrast is plotted to two times the focus distance. Note object spatial frequency changes with working distance.

Plots represent theoretical values from lens design software. Actual lens performance varies due to manufacturing tolerances.

